Dourish & Day



Wollerton Market Drayton

Wollerton Market Drayton Shropshire

There is nothing more special than a converted and renovated barn in a village location. So, we know this is going to be very popular!

The recent conversion has new fittings throughout but retains its character features, enhanced by modern day convenience. For example, the home has under floor heating to the ground floor with traditional radiators to the first floor and a traditional wood burner is the focal point of the lounge. The large dining kitchen also has contemporary units with built in appliances, complimented by wood block work surfaces, a Belfast sink and a range cooker. This trend is continued into the utility with matching fittings with space for a washer and dryer and there is a guest WC off. The landing area has a work from home area if needed and either latch lever doors or roller hung doors to the three bedrooms and shower room with brand new suite. The master bedroom also has a walk in wardrobe and brand new en-suite shower room. The home has data points to most rooms for modern day convenience. There is lots of parking and lawned rear garden.









- Fully Renovated Detached Barn Conversion
- Three Bedrooms
- Open Plan Lounge With Wood Burner
- Large Fitted Kitchen & Separate Utility
- Guest WC, En-Suite & Family Shower Room
- Lots Of Parking & Lawned Rear Garden

You can reach us 9am to 9pm, 7 days a week

28/29 High Street, Market Drayton, Shropshire, TF9 1QF

01630 658888

hellomarketdrayton@dourishandday.co.uk

Dourish Day



Entrance Porch/Utility

Having a double glazed wooden door and fitted with brand new base unit with work surface over to match those of the kitchen. Belfast sink with traditional style mixer tap, spaces for a washer and dryer, latch lever door to the guest WC off and kitchen.

Guest WC 4' 3" x 8' 3" (1.3m x 2.52m)

Fitted with a low level WC and work surface. Eye level cupboard housing the data access points and further cupboard below housing the under floor heating controls. Oil central heating boiler and double glazed window to the front.

Lounge 16' 1" x 14' 5" (4.89m x 4.4m)

A fabulous reception room with wooden staircase to the first floor with under stair store cupboard. Corner fitted wood burner and fireplace and beams to the ceiling. Double glazed window to the front and two double glazed windows to the rear.





You can reach us 9am to 9pm, 7 days a week

01630 658888

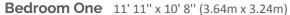
Dourish&Day

Dining Kitchen 15' 0" x 16' 11" (4.57m x 5.15m)

The large dining kitchen has a further entrance from the outside and includes a double glazed front entrance door with double glazed panels to each side. There is a range of brand new base and wall units with wood block work surfaces to two sides incorporating an etched drainer to the Belfast sink and mixer tap. Integral appliances include dishwasher, range stove and side by side full height fridge and freezer. Beams to the ceiling and inset ceiling spot lighting.

First Floor Landing

The central landing has a latch level door to bedroom one and matching roller doors to two further bedrooms and bathroom. The landing has sufficient space to to enable a work from home area with data point, double glazed window and radiator.



A further roller door opens into a walk in wardrobe/storage with shelving and further matching door to the en-suite. Radiator and double glazed window to the rear.

Bedroom One En-Suite Shower Room 9' 3" x 3' 7" (2.81m x 1.08m)

Fitted with a brand new low level WC with adjacent moulded wash basin with mixer tap and cupboard below and tiled shower cubicle with mains fed shower.

Bedroom Two 7' 4" x 11' 8" (2.23m x 3.55m)

Radiator and double glazed window to the rear.

Bedroom Three 7' 9" x 8' 4" (2.37m x 2.55m)

Radiator and double glazed skylight window to the front.

Family Shower Room 7' 4" x 5' 5" (2.23m x 1.65m)

Fitted with a brand new suite comprising tiled shower cubicle with mains fed shower, vanity wash basin and low level WC. Heated towel rail and double glazed skylight window to the rear.

Outside Front

The home is accessed along a lane for the neighbouring residents and leads to the private garden with gated front entrance with low wall and brick pillar. There is area adjacent to the home with brick paving extending to the side housing the oil storage cylinder. There is lots of parking which extends to the side.

Outside Rear

The garden has a lawn to the rear and further parking.



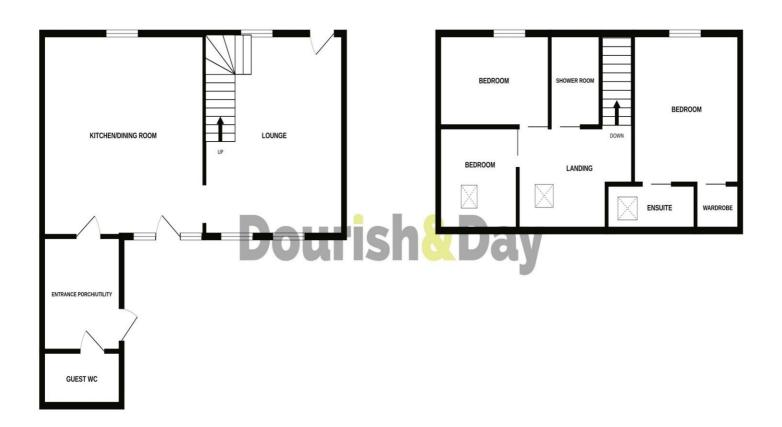






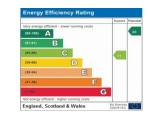


GROUND FLOOR 1ST FLOOR



Whilst every attempt has been made to ensure the accuracy of the floorplan contained here, measurements of doors, windows, rooms and any other items are approximate and no responsibility is taken for any error, omission or mis-statement. This plan is for illustrative purposes only and should be used as such by any prospective purchaser. The services, systems and appliances shown have not been tested and no guarante as to their operability or efficiency can be given.

Made with Metropix ©2024









IMPORTANT NOTICE Dourish & Day for themselves and for the vendor or lessors of this property whose agents they are given notice that: (i) the particulars are set out as a general outline only for the guidance of intending purchasers or lessees, and do not constitute, nor constitute part of, an offer of contract, (ii) all descriptions, dimensions, references to condition and necessary permissions for use and occupation, and other details are given in good faith and are believed to be correct but any intending purchasers or tenants should not rely on them as statement or representation of fact but must satisfy themselves by inspection or otherwise as to the correctness of each of them, (iii) no person in the employment of Dourish & Day has any authority to make or give any representation or warranty whatever in relation to this property.

You can reach us 9am to 9pm, 7 days a week